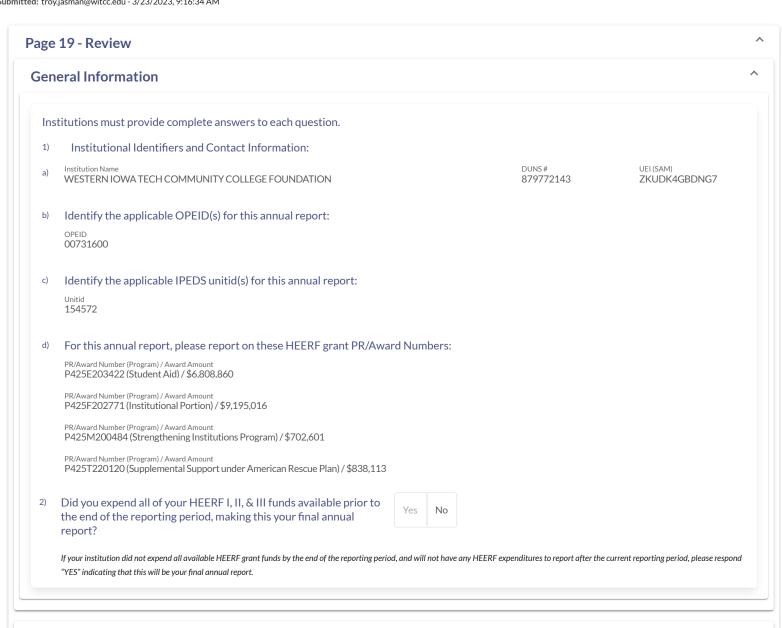
ESF / ESF Reporting / HEER - 879772143 - Year Three - Page 19 - Review

Recipient Reporting Data Collection - Year Three

Submitted: troy.jasman@witcc.edu - 3/23/2023, 9:16:34 AM

HEER



Websites

- 3) Reporting on institution websites:
 - a) HEERF quarterly reporting webpage URL:

Quarterly Reporting URL https://www2.witcc.edu/covid19/

b) Student and Institutional Portion Reporting: Provide all active website URLs posted by your campus, or by the institution on behalf of your campus(es), as required by the public posting requirement from the May 13, 2021 notice in the Federal Register² for the student and institutional portion including any active URLs that provide archived information.³

Student and Institutional Portion URL https://www2.witcc.edu/covid19/

²See https://www.federalregister.gov/d/2021-10196

									reporting webpage(s) not referenced or linked from landing or portal pages /ope/heerfquarterlyreport2022.pdf)
N A	Aid Helpe	d							
	How has HI	EERF helpe	ed your in	stitutior	n and your stud	lents?			
a)					nue offering pl ic-related facto		programs (i.e	., prog	grams of study listed in our course catalog) that were at
Stro	ngly disagree	Disagree	Neutral	Agree	Strongly agree	N/A	Unable to Dete	ermine	
b)	HEERF en	abled my ii	nstitution	to keep	student net pr	ices sim	nilar to pre-p	andem	nic levels
Stro	ngly disagree	Disagree	Neutral	Agree	Strongly agree	N/A	Unable to Dete	ermine	
	ed grants, merit s	cholarships)				-			and living costs and subtracting grant and/or scholarship aid (e.g., Pell grants, school-
Stro	ngly disagree	Disagree	Neutral	Agree	Strongly agree	N/A	Unable to Dete	ermine	
d)	HEERF en				students enrol	lled who	o were at risl	c of dr	opping out due to pandemic-related factors by providing
Stro	ngly disagree	Disagree	Neutral	Agree	Strongly agree	N/A	Unable to Dete	ermine	
e)	HEERF endue to pan				faculty, staff, e	mploye	es, and conti	ractors	s at full salary levels who were at risk of unemployment
Stro	ngly disagree	Disagree	Neutral	Agree	Strongly agree	N/A	Unable to Dete	ermine	
f)	HEERF en	abled my iı	nstitution	to purc	nase COVID te	sts, hea	ılth screening	g, and	the healthcare needed to help students and faculty
Stro	ngly disagree	Disagree	Neutral	Agree	Strongly agree	N/A	Unable to Dete	ermine	
l De	eterminat	ion							
									al aid grants to students and how much each student would
	receive? Ple Did you ask		-			ies were	e used at leas	No No	e during the reporting period
					tive data (pre-e		data Yes	No	

No

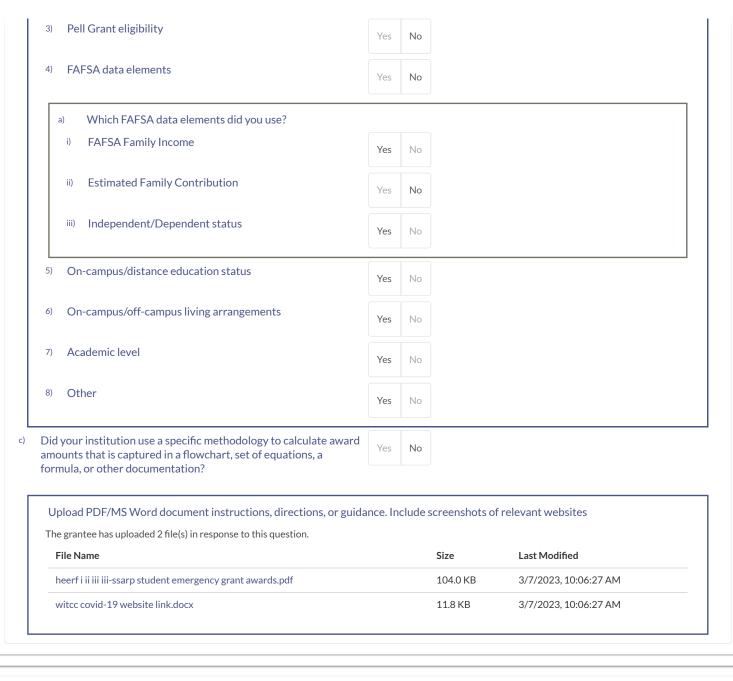
determining the amount of funds awarded to students?

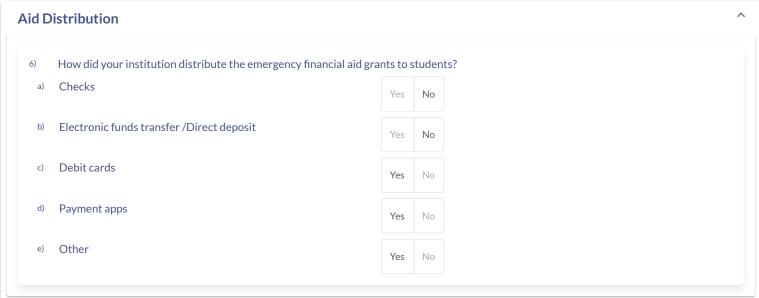
of credits the student is taking, etc.)

2) Location (i.e., branch campus)

Enrollment intensity (i.e., full-time/part-time status, number

Which of these student factors did you prioritize in the grant determination process?





7) Did your institution provide any instructions, directions, or guidance to students (e.g., FAQs) about the emergency financial aid grants upon disbursement?

Yes	No
-----	----

Upload PDF/MS Word document instructions, directions, or guidance. Include screenshots of relevant websites

The grantee has uploaded 1 file(s) in response to this question.

File Name	Size	Last Modified
heerf iii-ssarp - student emergency grants notification.pdf	69.1 KB	3/7/2023, 10:48:16 AM

Emergency Grants - Counts, Student, and Institution Funds

^

8) What percentage of students received emergency grants and how much did students receive in emergency grants by fund type and student type?

Note: Institutions must provide complete answers to each question.

a) Complete the following table:

When IPEDS definitions apply (categories labeled with "(IPEDS categories)" in the form), use the same category for each student that is used to report to IPEDS. For the second and third annual HEERF reports (reporting on calendar years 2021 and 2022 in early 2022 and early 2023 respectively), if a student is not reported to IPEDS, for example because they are not enrolled for credit in courses that could lead to an award, then report that student under "Students not categorized in IPEDS." In the fourth, and fifth annual HEERF reports "Students not categorized in IPEDS" will no longer be an option in the form and institutions will need to track all of their students (regardless of if they would be included in IPEDS enrollment counts) and categorize them using the IPEDS classification methodology

Emergency Financial Aid Grants Awarded to Students: Report only disbursements related to Emergency Financial Aid Grants including using those grants to satisfy outstanding accounts. Any disbursements unrelated to Emergency Financial Aid Grants should not be included in the reported expenditures

	Undergraduate ₆ full-time ₈ Pell grant recipients ₉	Undergraduate ₆ full-time ₈ Non- Pell grant recipients ₁₀	Undergraduate ₆ part-time Pell grant recipients	Undergraduate ₆ part-time Non- Pell grant recipients	Graduate full-time recipients	Graduate part-time recipients	Other ₇	Total
Number of Students How many students were enrolled? (unduplicated count for the reporting period)	Number 1,257	Number 855	Number 981	Number 1,200	Number 0	Number 0	Number 0	Total 4,293
Number of HEERF Student Recipients - Emergency Grants to Students (unduplicated) How many students received HEERF emergency financial aid grants? (unduplicated across all HEERF sections)	Number 253	Number 160	Number 175	Number 75	Number 0	Number 0	Number 0	Total 663
HEERF (a)(1) Student Aid Portion Amount Disbursed What was the amount disbursed directly to students as Emergency Financial Aid Grants?	Amount \$ 0.00	Amount \$ 0.00	Amount \$ 0.00	Amount \$ 0.00	Amount \$ 0.00	Amount \$ 0.00	Amount \$ 0.00	Total \$0.00
HEERF (a)(1) Student Aid Portion Amount Disbursed What was the amount of Emergency Financial Aid Grants applied to satisfy student's outstanding	Amount \$ 0.00	Amount \$ 0.00	Amount \$ 0.00	Amount \$ 0.00	Amount \$ 0.00	Amount \$ 0.00	Amount \$ 0.00	Total \$0.00

	Undergraduate ₆ full-time ₈ Pell grant recipients ₉	Undergraduate ₆ full-time ₈ Non- Pell grant recipients ₁₀	Undergraduate ₆ part-time Pell grant recipients	Undergraduate ₆ part-time Non- Pell grant recipients	Graduate full-time recipients	Graduate part-time recipients	Other ₇	Total
account balance upon receiving affirmative written consent from students to do so? If funds were not used for this purpose, report \$0. Include only amounts that benefited students who directly received Emergency Financial Aid Grants.								
HEERF (a)(1) Institutional Portion Amount Disbursed What was the amount disbursed directly to students as Emergency Financial Aid Grants?	Amount \$0.00	Amount \$ 0.00	Amount \$ 0.00	Amount \$ 0.00	Amount \$ 0.00	Amount \$ 0.00	Amount \$ 0.00	Total \$0.00
HEERF (a)(1) Institutional Portion Amount Disbursed What was the amount of Emergency Financial Aid Grants applied to satisfy student's outstanding account balances upon receiving affirmative written consent from students to do so? If funds were not used for this purpose, report \$0. Include only amounts that benefited students who directly received Emergency Financial Aid Grants. If funds were used to discharge account balances as lost revenue using institutional funds without affirmative written consent, do not report here, report in 9b as unpaid student accounts receivable or other student account debts.	Amount \$0.00	Amount \$ 0.00	Amount \$ 0.00	Amount \$ 0.00	Amount \$ 0.00	Amount \$ 0.00	Amount \$0.00	Total \$0.00

 $^{^6 \}mbox{For students}$ in both undergraduate and graduate categories, classify as a graduate student.

 $^{^{7}} Students\,that\,are\,not\,considered\,undergraduate\,or\,graduate\,students, for\,example, non-credit\,students.$

 $^{^8\}mbox{For students}$ who had multiple enrollment intensities, classify as full-time.

⁹Designate the student as a Pell grant recipient if the student was a Pell grant recipient at any time within the applicable reporting period.

 $^{^{10}} Includes \, non\text{-}FAFSA \, filers.$

8) What percentage of students received emergency grants and how much did students receive in emergency grants by fund type and student type?

Note: Institutions must provide complete answers to each question.

a) Complete the following table:

When IPEDS definitions apply (categories labeled with "(IPEDS categories)" in the form), use the same category for each student that is used to report to IPEDS. For the second and third annual HEERF reports (reporting on calendar years 2021 and 2022 in early 2022 and early 2023 respectively), if a student is not reported to IPEDS, for example because they are not enrolled for credit in courses that could lead to an award, then report that student under "Students not categorized in IPEDS." In the fourth, and fifth annual HEERF reports "Students not categorized in IPEDS" will no longer be an option in the form and institutions will need to track all of their students (regardless of if they would be included in IPEDS enrollment counts) and categorize them using the IPEDS classification methodology

Emergency Financial Aid Grants Awarded to Students: Report only disbursements related to Emergency Financial Aid Grants including using those grants to satisfy outstanding accounts. Any disbursements unrelated to Emergency Financial Aid Grants should not be included in the reported expenditures

outstanding accounts. Any d	Undergraduate ₆	Undergraduate ₆		Undergraduate ₆				
	full-time ₈ Pell grant recipients ₉	full-time ₈ Non- Pell grant recipients ₁₀	Undergraduate ₆ part-time Pell grant recipients	part-time Non- Pell grant recipients	Graduate full-time recipients	Graduate part-time recipients	Other ₇	Total
HEERF (a)(2) Amount Disbursed (HBCUs, TCCUs, MSIs, and SIP) What was the amount disbursed directly to students as Emergency Financial Aid Grants? If funds were not used for this purpose, report \$0.	Amount	Amount	Amount	Amount	Amount	Amount	Amount	Total
	\$ 0.00	\$0.00	\$ 0.00	\$ 0.00	\$ 0.00	\$0.00	\$ 0.00	\$0.00
HEERF (a)(2) Amount Disbursed (HBCUs, TCCUs, MSIs, and SIP) What was the amount of Emergency Financial Aid Grants applied to satisfy student's outstanding account balances upon receiving affirmative written consent from students to do so? If funds were not used for this purpose, report \$0. Include only amounts that benefited students who directly received Emergency Financial Aid Grants. If funds were used to discharge account balances as lost revenue using institutional funds without affirmative written consent, do not report here, report in 9b as unpaid student account debts.	Amount \$ 0.00	Amount \$ 0.00	Amount \$ 0.00	Amount \$ 0.00	Amount \$ 0.00	Amount \$ 0.00	Amount \$ 0.00	Total \$0.00
HEERF (a)(3) Amount Disbursed (FIPSE,SAIHE, & SSARP) ¹³ What was the amount disbursed directly to students as Emergency Financial Aid Grants? If funds were not used for this purpose, report \$0.	Amount	Amount	Amount	Amount	Amount	Amount	Amount	Total
	\$ 174,007.00	\$ 84.900.00	\$ 119,350.00	\$ 40,800.00	\$ 0.00	\$ 0.00	\$ 0.00	\$419,057.0
HEERF (a)(3) Amount Disbursed (FIPSE,SAIHE, & SSARP) ¹³ What was the amount of Emergency Financial Aid Grants applied to satisfy student's outstanding account balances upon receiving affirmative	Amount	Amount	Amount	Amount	Amount	Amount	Amount	Total
	\$ 0.00	\$ 0.00	\$ 0.00	\$ 0.00	\$ 0.00	\$ 0.00	\$ 0.00	\$0.00

	Undergraduate ₆ full-time ₈ Pell grant recipients ₉	Undergraduate ₆ full-time ₈ Non- Pell grant recipients ₁₀	Undergraduate ₆ part-time Pell grant recipients	Undergraduate ₆ part-time Non- Pell grant recipients	Graduate full-time recipients	Graduate part-time recipients	Other ₇	Total
written consent from								
students to do so?								
If funds were not used for								
this purpose, report \$0.								
Include only amounts								
that benefited students								
who directly received								
Emergency Financial Aid								
Grants.								
If funds were used to discharge								
account balances as lost revenue								
using institutional funds without								
affirmative written consent, do not								
report here, report in 9b as unpaid								
student accounts receivable or other								
student account debts.								

⁶For students in both undergraduate and graduate categories, classify as a graduate student.

Emergency Grants - Min/Max, Calculated Totals, and Averages

8) What percentage of students received emergency grants and how much did students receive in emergency grants by fund type and student type?

 $\textbf{Note:} \ Institutions \ must \ provide \ complete \ answers \ to \ each \ question.$

a) Complete the following table:

When IPEDS definitions apply (categories labeled with "(IPEDS categories)" in the form), use the same category for each student that is used to report to IPEDS. For the second and third annual HEERF reports (reporting on calendar years 2021 and 2022 in early 2022 and early 2023 respectively), if a student is not reported to IPEDS, for example because they are not enrolled for credit in courses that could lead to an award, then report that student under "Students not categorized in IPEDS." In the third, fourth, and fifth annual HEERF reports "Students not categorized in IPEDS" will no longer be an option in the form and institutions will need to track all of their students (regardless of if they would be included in IPEDS enrollment counts) and categorize them using the IPEDS classification methodology

Emergency Financial Aid Grants Awarded to Students: Report only disbursements related to Emergency Financial Aid Grants including using those grants to satisfy outstanding accounts. Any disbursements unrelated to Emergency Financial Aid Grants should not be included in the reported expenditures

	Undergraduate ₆ full-time ₈ Pell grant recipients ₉	Undergraduate ₆ full-time ₈ Non- Pell grant recipients ₁₀	Undergraduate ₆ part-time Pell grant recipients	Undergraduate ₆ part-time Non- Pell grant recipients	Graduate full-time recipients	Graduate part-time recipients	Other ₇	Total
Minimum and maximum award Minimum (non-zero amount) combined (combined across HEERF funds) amount awarded to any one student who received any HEERF funds.	Amount \$ 450.00	Amount \$ 450.00	Amount \$ 450.00	Amount \$ 450.00	Amount \$ 0.00	Amount \$ 0.00	Amount \$0.00	Overall Minim \$450.00
Minimum and maximum award Maximum combined (combined across HEERF funds) amount awarded to any one	Amount \$700.00	Amount \$ 700.00	Amount \$ 700.00	Amount \$ 700.00	Amount \$ 0.00	Amount \$ 0.00	Amount \$ 0.00	Overall Maxim \$700.00

⁷Students that are not considered undergraduate or graduate students, for example, non-credit students.

⁸For students who had multiple enrollment intensities, classify as full-time.

⁹Designate the student as a Pell grant recipient if the student was a Pell grant recipient at any time within the applicable reporting period.

¹⁰Includes non-FAFSA filers.

 $^{^{13}}$ Do NOT include funds from the Institutional Resilience and Expanded Postsecondary Opportunity (IREPO) funds as part of this annual performance report.

	Undergraduate ₆ full-time ₈ Pell grant recipients ₉	Undergraduate ₆ full-time ₈ Non- Pell grant recipients ₁₀	Undergraduate ₆ part-time Pell grant recipients	Undergraduate ₆ part-time Non- Pell grant recipients	Graduate full-time recipients	Graduate part-time recipients	Other ₇	Total
student who received any HEERF funds.								
HEERF Amount of Grants Disbursed What was the amount of grants disbursed to students through all HEERF funds?	Amount \$174,007.00	Amount \$84,900.00	Amount \$119.350.00	Amount \$40.800.00	Amount \$0.00	Amount \$0.00	Amount \$0.00	Total \$419,057.00
Average HEERF Amount Awarded Among students who received HEERF emergency financial aid grants, what was the average award amount per student?	Amount \$687.77	Amount \$530.63	Amount \$682.00	Amount \$544.00	Amount	Amount	Amount	Total \$632.06

 $^{^6 \}mbox{For students}$ in both undergraduate and graduate categories, classify as a graduate student.

Emergency Grants - Title IV

8) What percentage of students received emergency grants and how much did students receive in emergency grants by fund type and student type?

 $\textbf{Note:} \ Institutions \ must \ provide \ complete \ answers \ to \ each \ question.$

b) Among the students enrolled in your institution, how many were NOT Title IV eligible throughout their enrollment during the reporting period?

Enrolled Students Not Eligible 1.476

Based on the Department's Final Regulations issued on May 14, 2021 (86 FR 26608, available at https://www.federalregister.gov/d/2021-10190), students are not required to be eligible for Title IV student financial aid in order to receive HEERF emergency financial aid grants. Title IV eligibility for this question is based on the number of students for whom the institution has received an Institutional Student Information Record (ISIR) plus the number of students who completed any alternative form developed by the institution. In reporting these data, students should be classified as Title IV eligible if they were determined to be Title IV eligible at any point during the reporting period.

The percentage of students enrolled in your institution who were NOT Title IV eligible throughout their enrollment during the reporting period is

Percentage of Enrolled Students Not Eligible 34.38%

c) Among students who received emergency financial aid grants, how many were NOT Title IV eligible throughout their enrollment during the reporting period?

Students Not Eligible Who Received Grants 83

The percentage of students who received emergency financial aid grants who were not Title IV eligible throughout their enrollment during the reporting period is

Percentage of Students Not Eligible Who Received Grants 12.52%

⁷Students that are not considered undergraduate or graduate students, for example, non-credit students.

 $^{^8\}mbox{For students}$ who had multiple enrollment intensities, classify as full-time.

⁹Designate the student as a Pell grant recipient if the student was a Pell grant recipient at any time within the applicable reporting period.

 $^{^{10}}$ Includes non-FAFSA filers.

8) What percentage of students received emergency grants and how much did students receive in emergency grants by fund type and student type?

Note: Institutions must provide complete answers to each question.

d) What number of students were enrolled, what number received emergency grants, and how much grant aid did the students receive by IPEDS race/ethnicity categories?

Race/Ethnicity (IPEDS categories)	Enrolled student count (unduplicated)	Number of students who received at least one Emergency Financial Aid Grant (unduplicated)	What was the total amount of Emergency Financial Aid Grants disbursed to students through all HEERF funds?	Average HEERF Amount Awarded
American Indian or Alaska Native	Count	Number	Amount	Amount
	73	7	\$ 4,750.00	\$678.57
Asian	Count	Number	Amount	Amount
	93	26	\$ 15,800.00	\$607.69
Black or African American	Count	Number	Amount	Amount
	197	27	\$ 18,100.00	\$670.37
Hispanic/Latino	Count	Number	Amount	Amount
	857	153	\$ 100,050.00	\$653.92
Native Hawaiian or Other Pacific	Count 6	Number	Amount	Amount
Islander		1	\$ 700.00	\$700.00
White	Count 2,443	Number 363	Amount \$ 227,007.00	Amount \$625.36
Two or more races	Count	Number	Amount	Amount
	183	21	\$ 13,900.00	\$661.90
Race/ethnicity unknown	Count	Number	Amount	Amount
	101	12	\$7,700.00	\$641.67
Nonresident alien	Count	Number	Amount	Amount
	340	53	\$ 31,050.00	\$585.85
Students not categorized in IPEDS	Count O	Number O	Amount \$ 0.00	A

Emergency Grants - Gender and Age

What percentage of students received emergency grants and how much did students receive in emergency grants by fund type and student type?

Note: Institutions must provide complete answers to each question.

e) What number of students were enrolled, what number received emergency grants, and how much grant aid did the students receive by IPEDS gender categories?

Gender/Age (IPEDS categorie	Enrolled student count (unduplicated)	Number of students who received at least one Emergency Financial Aid Grant (unduplicated)	What was the total amount of grants disbursed to students through all HEERF funds?	Average HEERF Amount Awarded
-----------------------------	--	---	--	---------------------------------

e) What number of students were enrolled, what number received emergency grants, and how much grant aid did the students receive by IPEDS gender categories?

Gender/Age (IPEDS categories)	Enrolled student count (unduplicated)	Number of students who received at least one Emergency Financial Aid Grant (unduplicated)	What was the total amount of grants disbursed to students through all HEERF funds?	Average HEERF Amount Awarded
Men	Count	Number	Amount	Amount
	1,588	253	\$ 154,500.00	\$610.67
Women	Count	Number	Amount	Amount
	2.705	410	\$ 264,557.00	\$645.26
Students not categorized in IPEDS	Count O	Number O	Amount \$ 0.00	A

What number of students were enrolled, what number received emergency grants and how much grant aid did the students receive by IPEDS age categories?

 $Institutions should follow IPEDS Fall enrollment guidelines (\ https://nces.ed.gov/ipeds/use-the-data/survey-components/8/fall-enrollment) for when to capture a student's age. For example, and the student's age of the student's age of the student's age. For example, and the student's age of the student's age of the student's age. For example, and the student's age of the student's age of the student's age. For example, and the student's age of the student's age of the student's age. For example, and the student's age of the student's age of the student's age. For example, and the student's age of the student's age of the student's age. For example, and the student's age of the student's age of the student's age. For example, and the student's age of the student's age of the student's age. For example, and the student's age of the student's age of the student's age. For example, and the student's age of the student's age of the student's age. For example, and the student's age of the student's age of the student's age of the student's age. For example, and the student's age of the student's age of the student's age of the student's age. For example, and the student's age of the student's age of the student's age of the student's age. For example, and the student's age of the student's age of the student's age. For example, and the student's age of the student's age of the student's age of the student's age. For example, and the student's age of the student's age of the student's age. For example, and the student's age of the student's age of the student's age. For example, and the student's age of the student's age of the student's age of the student's age. For example, and the student's age of the student's age of the student's age of the student's age. For example, and the student's age of the student'$ institutions operating on a traditional academic year calendar (semester, trimester, quarter, or 4-1-4) report Fall enrollment as of the institution's official fall reporting date or October 15. Institutions operating on a calendar that differs by program or that enrolls students on a continuous basis (referred to as program reporters) report Fall enrollment as students enrolled any time during the period August 1 and October 31.

Ages 25 and older	Count 1,656	Number 245	Amount \$ 164,050.00	Amount \$669.59
Ages 24 and younger	Count 2,637	Number 418	Amount \$ 255,007.00	Amount \$610.06
Age not available in administrative records (e.g., IPEDS, FAFSA, etc.)	Count O	Number O	Amount \$ 0.00	Amount

Institutional	Expenditures
---------------	---------------------

9) Institutional expenditures

Provide the total amount of HEERF funds expended during the reporting period on each of the following categories:

Providing additional Emergency Financial Aid Grants to students.

Amount in (a)(1) institutional dollars \$0.00

Amount in (a)(2) dollars, if applicable \$0.00

Amount in (a)(3) dollars, if applicable \$419.057.00

Explanatory Notes Emergency financial aid grants to students.

Using Emergency Financial Aid Grants to cover student outstanding account balances for costs such as debt forgiveness, room, board, tuition, or fees.

Amount in (a)(1) institutional dollars \$0.00

Amount in (a)(2) dollars, if applicable \$0.00

Amount in (a)(3) dollars, if applicable \$0.00

Explanatory Notes

N/A

Indirect cost recovery/facilities and administrative costs charged on the grants.

mount in (a)(1) institutional dollars 0.00	Amount in (a)(2) dollars, if applicable $$0.00$	Amount in (a)(3) dollars, if applicable $\$0.00$
Explanatory Notes N/A		
overing the cost of providing add	litional technology hardware to students, suc	ch as laptops or tablets, or covering the added cost
mount in (a)(1) institutional dollars	Amount in (a)(2) dollars, if applicable	Amount in (a)(3) dollars, if applicable
0.00	\$0.00	\$ 0.00
Explanatory Notes N/A		
roviding or subsidizing the costs	of high-speed internet to students or faculty	to transition to an online environment.
mount in (a)(1) institutional dollars	Amount in (a)(2) dollars, if applicable \$ 0.00	Amount in (a)(3) dollars, if applicable \$ 0.00
Explanatory Notes N/A		
nount in (a)(1) institutional dollars 0.00 Explanatory Notes	Amount in (a)(2) dollars, if applicable $\$0.00$	Amount in (a)(3) dollars, if applicable $\$0.00$
N/A		
ubsidizing food service to reduce perations to accommodate social		ckaged meals, or to add hours to food service
mount in (a)(1) institutional dollars 0.00	Amount in (a)(2) dollars, if applicable $$0.00$	Amount in (a)(3) dollars, if applicable $$0.00$
Explanatory Notes N/A		
	_	such as those for hiring more instructors and
ncreasing campus hours of operat	Amount in (a)(2) dollars, if applicable	
		Amount in (a)(3) dollars, if applicable
0.00	\$ 0.00	Amount in (a)(3) dollars, if applicable $\$0.00$
mount in (a)(1) institutional dollars 5 0.00 Explanatory Notes N/A		

 $the \ HEERF\ (a) (2)\ programs\ (ALN\ 84.425J;\ T84.425L;\ 84.425L;\ 84.425M).\ Specifically,\ IHEs\ that\ received\ HEERF\ (a) (2)\ grant\ funds\ now\ may\ expend\ them\ on\ the\ acquisition\ of\ real\ programs\ (ALN\ 84.425J;\ T84.425L;\ R84.425M).\ Specifically,\ IHEs\ that\ received\ HEERF\ (a) (2)\ grant\ funds\ now\ may\ expend\ them\ on\ the\ acquisition\ of\ real\ programs\ (a)\ (b)\ programs\ (a)\ (b)\ programs\ (a)\ programs\$ $property, renovations, or construction \ related \ to \ preventing, \ preparing \ for, \ and \ responding \ to \ the \ coronavirus. \ Before \ commencing \ any \ renovations, \ construction, \ or \ real \ property \ projects$ $supported \ by \ HEERF (a) (2) \ grant \ funds, \ grantees \ must \ receive \ approval \ for \ the \ project \ from \ the \ Department.$ $Include\ in\ explanatory\ notes,\ title (s)\ of\ construction,\ renovation,\ and\ real\ property\ projects.$

Amount in (a)(2) dollars, if applicable \$0.00

Purchasing, leasing, or renting additional instructional equipment and supplies (such as laboratory equipment or computers) to reduce the number of students sharing equipment or supplies during a single class period and to provide time for disinfection between uses.

Amount in (a)(1) institutional dollars 0.00	Amount in (a)(2) dollars, if applicable $$0.00$	Amount in (a)(3) dollars, if applicable \$0.00
Explanatory Notes N/A		
Purchasing faculty and staff training to their regular job responsibilities		funds to staff who are providing training in addition
Amount in (a)(1) institutional dollars $\$~0.00$	Amount in (a)(2) dollars, if applicable $\$0.00$	Amount in (a)(3) dollars, if applicable \$ 0.00
Explanatory Notes N/A		
Purchasing, leasing, or renting add extending open networks to parkir		tance learning, or upgrading campus wi-fi access or
Amount in (a)(1) institutional dollars \$80,910.00	Amount in (a)(2) dollars, if applicable $\$0.00$	Amount in (a)(3) dollars, if applicable \$ 0.00
Explanatory Notes Cyber Security classroom equipment.	Additional fiber work on campus to upgrade cam	apus wi-fi access.
		in accordance with public health guidelines. evidence-based, describe those activities in the explanatory notes field.
Amount in (a)(1) institutional dollars $\$45,113.00$	Amount in (a)(2) dollars, if applicable $$21,431.00$	Amount in (a)(3) dollars, if applicable \$ 0.00
Explanatory Notes Providing mental health, counseling a	nd health clinic services on each campus.	
		to receive a financial aid adjustment due to the recent ances, described in section 479A of the Higher
Amount in (a)(1) institutional dollars \$ 0.00	Amount in (a)(2) dollars, if applicable \$3,498.00	Amount in (a)(3) dollars, if applicable \$ 0.00
Explanatory Notes Cost of direct outreach to FA applican	ts.	
Replacing lost revenue from all sou Please see the Department's HEERF Lost Revenue		t may be appropriately included in an estimate of lost revenue.
Amount in (a)(1) institutional dollars \$ 1,030,479.00	Amount in (a)(2) dollars, if applicable $$443,585.00$	Amount in (a)(3) dollars, if applicable \$419,056.00
Explanatory Notes Loss of revenue due to enrollment dec	clines for 22/SP, 22/SU and 22/FA terms and loss of	of revenue in dormitories for 21/FA and 22/SP terms.
Other Uses of (a)(1) Institutional P	ortion funds.	
Amount in (a)(1) institutional dollars \$ 63.087.00		
Explanatory Notes Promoting mask wearing on campus.	Mental health, counseling and health clinic servic	es on campus.

Explanatory Notes

Promoting mask wearing on campus.

Annual Institutional Expenditures for each Program

Amount in (a)(1) institutional dollars \$1,219,589.00

Amount in (a)(2) dollars, if applicable \$468,560.00

Amount in (a)(3) dollars, if applicable \$838,113.00

Total of Institutional Annual Expenditures

Amount in all institutional dollars \$2,526,262.00

Lost Revenue

b) Estimate how much of the lost revenue reported above came from revenue lost from each of the following sources:

These categories are the categories described in Question 3 of the HEERF Lost Revenue FAQs (March 19, 2021, available at https://www2.ed.gov/about/offices/list/ope/heerflostrevenuefaqs.pdf).

Academic Resources

Estimated Amount \$ 0.00

Unpaid student accounts receivable or other student account debts (including tuition, fees, and institutional charges)

Estimated Amount \$ 0.00

Room and board

Estimated Amount

Enrollment declines, including reduced tuition, fees, and institutional charges

Estimated Amount \$ 1,572,547.00

Supported research

Estimated Amount

Summer terms and camps

Estimated Amount \$ 0.00

Auxiliary services sources

Estimated Amount \$ 0.00

Cancelled ancillary events

Estimated Amount \$ 0.00

Disruption of food service

Estimated Amount \$ 0.00

Dormitory services

Estimated Amount \$320,573.00

Childcare services

\$ 0.00

Estimated Amount

Use of facilities or venues, including external events such as weddings, receptions, or

conferences (other than facilities associated with sectarian instruction or religious worship)

Estimated Amount \$ 0.00

Bookstore revenue

Estimated Amount \$ 0.00

Parking revenue

Estimated Amount \$ 0.00

Lease revenue

Estimated Amount \$ 0.00

Royalties

Estimated Amount \$ 0.00

Other operating revenue

Estimated Amount \$ 0.00

Total (a)(1) lost revenue funds

Total (a)(2) lost revenue funds

Total (a)(3) lost revenue funds

TOTAL LOST REVENUE HEERF

\$ 1,030,479.00

\$443,585.00

\$419,056.00

\$1.893.120.00

Estimated amounts need to sum to amounts reported in 9a

c) Briefly describe the "other operating revenue" reported above:

Enrollment - Academic

10) Provide the unduplicated count of students who were enrolled at least once as a degree/certificate seeking student within the reporting period and their enrollment status at the end reporting period. The three statuses (completed, withdrawn, and still enrolled) need to add up to the total number of students enrolled.

Enrollment status for all degree/certificate-seeking students for the current reporting period

a) Complete the following table for the applicable reporting period

	Number of degree/certificate seeking students	Number of degree/certificate seeking students who completed a program at your institution during the reporting period	Number of degree/certificate seeking students who did not complete during the reporting period but were still enrolled at your institution (i.e., last enrollment record at the end of the reporting period is not a withdraw record)	Number of degree/certificate seeking students who did not complete and withdrew from your institution (i.e., no completion record during the reporting period and the last enrollment record at the end of the reporting period is a withdraw record)
Academic level UNDERGRADUATE STUDENTS For students in both undergraduate and graduate categories, classify as a graduate student	Number	Number	Number	Number
	3,933	1,220	1,767	946
Academic level GRADUATE STUDENTS For students in both undergraduate and graduate categories, classify as a graduate student	Number	Number	Number	Number
	O	O	O	O
Pell grant status (undergraduates only) PELL GRANT RECIPIENTS Designate the student as a Pell grant recipient if the student was a Pell grant recipient at any time within the applicable reporting period	Number	Number	Number	Number
	2,221	652	1,082	487
Pell grant status (undergraduates only) NON-PELL GRANT RECIPIENTS Designate the student as a Pell grant recipient if the student was a Pell grant recipient at any time within the applicable reporting period	Number	Number	Number	Number
	1,712	568	685	459
Enrollment intensity PART-TIME For students who had multiple enrollment intensities, classify as full-time	Number	Number	Number	Number
	1,822	478	688	656
Enrollment intensity FULL-TIME For students who had multiple enrollment intensities, classify as full-time	Number 2,111	Number 742	Number 1,079	Number 290

10) Provide the unduplicated count of students who were enrolled at least once as a degree/certificate seeking student within the reporting period and their enrollment status at the end reporting period. The three statuses (completed, withdrawn, and still enrolled) need to add up to the total number of students enrolled.

Enrollment status for all degree/certificate-seeking students for the current reporting period

a) Complete the following table for the applicable reporting period

	Number of degree/certificate seeking students	Number of degree/certificate seeking students who completed a program at your institution during the reporting period	Number of degree/certificate seeking students who did not complete during the reporting period but were still enrolled at your institution (i.e., last enrollment record at the end of the reporting period is not a withdraw record)	Number of degree/certificate seeking students who did not complete and withdrew from your institution (i.e., no completion record during the reporting period and the last enrollment record at the end of the reporting period is a withdraw record)
Race/ethnicity (IPEDS categories) AMERICAN INDIAN OR ALASKA NATIVE	Number	Number	Number	Number
	67	15	36	16
Race/ethnicity (IPEDS categories) ASIAN	Number	Number	Number	Number
	84	26	45	13
Race/ethnicity (IPEDS categories) BLACK OR AFRICAN AMERICAN	Number	Number	Number	Number
	192	54	89	49
Race/ethnicity (IPEDS categories) HISPANIC/LATINO	Number	Number	Number	Number
	854	265	413	176
Race/ethnicity (IPEDS categories) NATIVE HAWAIIAN OR OTHER PACIFIC ISLANDER	Number	Number	Number	Number
	6	1	3	2
Race/ethnicity (IPEDS categories) WHITE	Number	Number	Number	Number
	2,194	691	943	560
Race/ethnicity (IPEDS categories) TWO OR MORE RACES	Number	Number	Number	Number
	171	44	74	53
Race/ethnicity (IPEDS categories) RACE/ETHNICITY UNKNOWN	Number	Number	Number	Number
	94	30	42	22
Race/ethnicity (IPEDS categories) NONRESIDENT ALIEN	Number	Number	Number	Number
	271	94	122	55

Provide the unduplicated count of students who were enrolled at least once as a degree/certificate seeking student within the reporting period and their enrollment status at the end reporting period. The three statuses (completed, withdrawn, and still enrolled) need to add up to the total number of students enrolled.

Enrollment status for all degree/certificate-seeking students for the current reporting period

a) Complete the following table for the applicable reporting period

	Number of degree/certificate seeking students	Number of degree/certificate seeking students who completed a program at your institution during the reporting period	Number of degree/certificate seeking students who did not complete during the reporting period but were still enrolled at your institution (i.e., last enrollment record at the end of the reporting period is not a withdraw record)	Number of degree/certificate seeking students who did not complete and withdrew from your institution (i.e., no completion record during the reporting period and the last enrollment record at the end of the reporting period is a withdraw record)
Gender (IPEDS categories) WOMEN	Number	Number	Number	Number
	2,454	713	1,135	606
Gender (IPEDS categories) MEN	Number	Number	Number	Number
	1,479	507	632	340
Age (IPEDS categories) AGES 25 AND OLDER	Number	Number	Number	Number
	1.579	540	633	406
Age (IPEDS categories) AGES 24 AND YOUNGER	Number	Number	Number	Number
	2,354	680	1,134	540
Age (IPEDS categories) AGE NOT AVAILABLE IN ADMINISTRATIVE RECORDS (E.G., IPEDS, FAFSA, ETC.)	Number	Number	Number	Number
	O	O	0	O

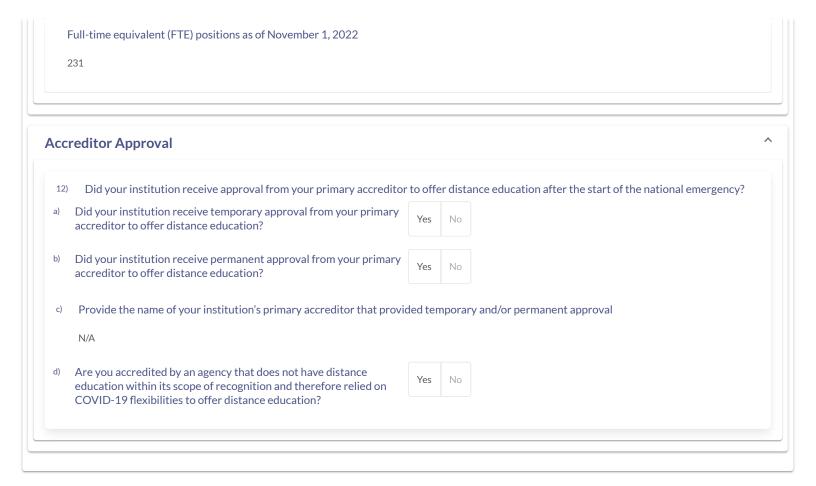
FTE Positions

Provide the number of full-time equivalent (FTE) positions as of the listed reporting dates by IPEDS categories. (The number of FTE positions includes all staff regardless of whether the position is funded by Federal, State, local, or other funds—including instructional and non-instructional staff and contractors—and equals the sum of the number of full-time positions plus the full-time equivalent of the number of part-time positions).

Instructional Staff

An occupational category that is comprised of staff who are either: 1) Primarily Instruction or 2) Instruction combined with research and/or public service. The intent of the Instructional Staff category is to include all individuals whose primary occupation includes instruction at the institution.

Full-time equivalent (FTE) positions as of November 1, 2022



Website Policies | API Documentation | Glossary | About the Data | Grantee Help | Data Download

ED.gov